

## DS-K1T343EWX Face Recognition Terminal



Face recognition terminal adopts deep learning algorithm, which helps to recognize the face faster with higher accuracy. It also supports multiple authentication modes: face/card authentication, etc. It can be applied in multiple scenarios, such as buildings, enterprises, financial industries, and other important areas.

- Max.1500 faces capacity, and Max.3000 cards
- Face Recognition Terminal, 4.3-inch LCD touch screen, 2 Mega pixel wide-angle lens, Built-in EM card reading module
- Two-way audio with client software, indoor station, and main station; Supports TCP/IP、Wi-Fi
- Supports ISAPI, ISUP5.0
- Configuration via the web client
- Face recognition. Distance: 0.3 m to 1.5 m
- Duration < 0.2 s/User
- Accuracy rate ≥ 99%



## SpecificationSystem

| System                         |                                                       |
|--------------------------------|-------------------------------------------------------|
| Operation system               | Linux                                                 |
| Display                        |                                                       |
| Dimensions                     | 4.3-inch                                              |
| Resolution                     | 480 × 272                                             |
| Туре                           | LCD                                                   |
| Operation method               | Capacitive touch screen                               |
| Video                          |                                                       |
| Pixel                          | 2 MP                                                  |
| Lens                           | × 2                                                   |
| Video standard                 | PAL (Default) and NTSC                                |
| Network                        |                                                       |
| Wired network                  | 10 M/100 M self-adaptive                              |
| Wi-Fi                          | Support                                               |
| Interface                      |                                                       |
| Network interface              | 1                                                     |
| RS-485                         | 1                                                     |
| Wiegand                        | 1                                                     |
| Lock output                    | 1                                                     |
| Exit button                    | 1                                                     |
| Door contact input             | 1                                                     |
| IO output                      | -                                                     |
| TAMPER                         | 1                                                     |
| USB                            | 1                                                     |
| Capacity                       |                                                       |
| Card capacity                  | 3,000                                                 |
| Face capacity                  | 1,500                                                 |
| Event capacity                 | 150,000                                               |
| Authentication                 |                                                       |
| Card type                      | EM card                                               |
| Card reading frequency         | 125 KHz                                               |
| Face recognition duration      | < 0.2 s                                               |
| Face recognition accuracy rate | > 99%                                                 |
| Face recognition distance      | 0.3 to 1.5 m                                          |
| Function                       |                                                       |
| Face anti-spoofing             | Support                                               |
| Audio prompt                   | Support                                               |
| Time synchronization           | Support                                               |
| General                        |                                                       |
| Power supply                   | 12 VDC/1 A (power adapter included)                   |
| Working temperature            | -10 °C to 40 °C (14 °F to 104 °F)                     |
| Working humidity               | 0 to 90% (No condensing)                              |
| Dimensions                     | 118.4 mm × 118.4 mm × 21.8 mm (4.66" × 4.66" × 0.86") |



| Application environment | Indoor                                                                                                                 |
|-------------------------|------------------------------------------------------------------------------------------------------------------------|
| Installation            | Wall Mounting; Base Mounting                                                                                           |
| Weight                  | Gross weight: 0.71 kg (1.57 lbs)  Net weight: 0.23 kg (0.51 lbs)                                                       |
| Language                | English, Spanish (South America), Arabic, Thai, Indonesian, Russian, Vietnamese, Portuguese (Brazil), Korean; Japanese |


## Available Model

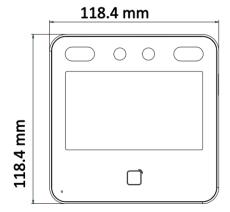
DS-K1T343EWX

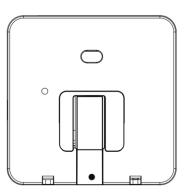
## Dimension



21.8 mm











Headquarters No.555 Qianmo Road, Binjiang District, Hangzhou 310051, China T +86-571-8807-5998 www.hikvision.com

Follow us on social media to get the latest product and solution information.





HikvisionHQ



HikvisionHQ



Hikvision\_Global





